





IES618 Series

DIN-Rail or Wall Mounting

8-port 100M Layer 2 Managed Industrial Ethernet Switch

- Support 4 100M Ethernet copper ports and 4 100M Ethernet ports (optional fiber/copper ports)
- Adopt Ring patent technology, support single ring, coupling ring, chain ring, and Dual-homing ring network functions, with automatic recovery time of network failure ≤ 50ms
- Support 12~60VDC redundant dual power supply input and nonpolarity
- Support 220VAC/DC power supply input
- Support -40~75°C wide operating temperature range















Introduction

IES618 series are layer 2 managed industrial Ethernet switches. This series provides 6 types of products and support different combination schemes of copper port and fiber port, which can meet the requirements of different application scenes.

Network management system supports various network protocols and industrial standards, such as STP/RSTP, ERPS, 802.1Q VLAN, QoS Function, Port Trunking, Port Mirroring, LLDP, 802.1X. It also possesses complete management functions, including Port Configuration, Port Statistics, Access Control, Network Diagnosis, Rapid Configuration, Online Upgrading and so on, and supports CLI, WEB, Telnet, SNMP and other access methods. Network management system could bring you great user experience through its friendly interface design and easy and convenient operation.

DIP switch can achieve restoring factory defaults. When DC power supply or port has link failure, ALM indicator will be bright and send out alarm, meanwhile, alarm device connected to the relay will send out alarm for rapid scene troubleshooting. Hardware adopts fanless, low power consumption, wide temperature and voltage design and has passed rigorous industrial standard tests, which can suit for the industrial scene environment with harsh requirements for EMC. It can be widely used in smart grid, rail transit, smart city, safety city, new energy, intelligent manufacturing and other industrial fields.

Features and Benefits

- SNMPv1/v2c is used for network management of various levels
- Port mirroring can conduct data analysis and monitoring, which is convenient for online debugging
- QoS supports real-time traffic classification and priority setting
- File management is convenient for the device rapid configuration and online upgrading
- Port statistics can be used for the port real time traffic statistics
- User password can conduct user hierarchical management to improve the device management security
- Relay alarm is convenient for troubleshooting of construction site
- Storm suppression can restrain broadcast, unknown multicast and unicast
- VLAN is used for simplifying network planning
- Port Trunking can increase network bandwidth and enhance the reliability of network connection to achieve optimum bandwidth utilization
- Bandwidth management and flow control can reasonably distribute network bandwidth, preventing unpredictable network status
- IGMP Snooping can be used for filtering multicast traffic to save the network bandwidth
- SW-Ring, ERPS and STP/RSTP can achieve network redundancy, preventing network storm
- LLDP can achieve automatic topology discovery, which is convenient for visual

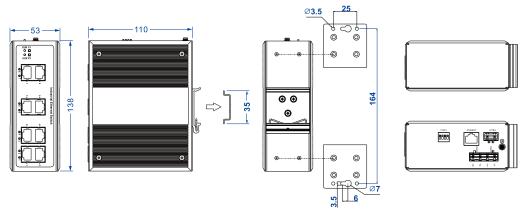
management

- 802.1X authentication could strength the flexibility and security of network
- Loop protection could efficiently eliminate the influence caused by port loopback by detecting the existence of port loopback
- Support port and power connection exception alarm, port rate, CPU and memory utilization rate threshold alarm

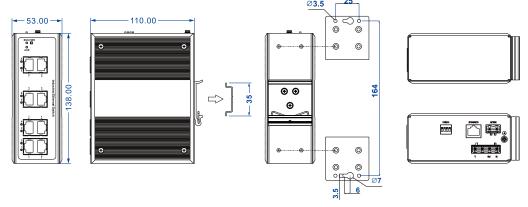
Dimension

Unit: mm

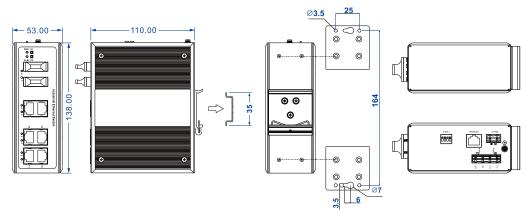
IES618-2P48



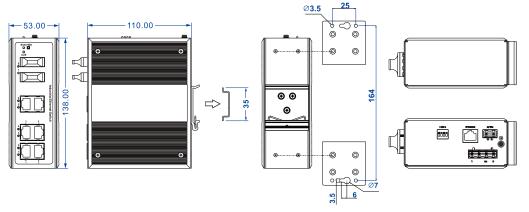
● IES618-P220



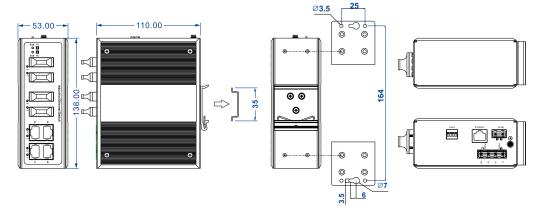
IES618-2F-2P48



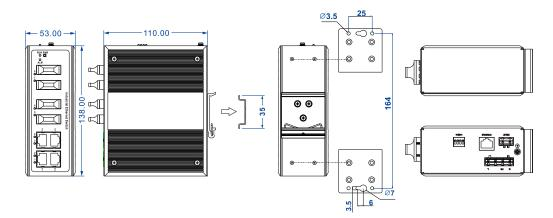
• IES618-2F-P220



IES618-4F-2P48



IES618-4F-P220



Specification

Standard & Protocol	IEEE 802.3 for 10Base-T IEEE 802.3u for 100Base-TX and 100Base-FX IEEE 802.3x for Flow Control IEEE 802.1D-2004 for Spanning Tree Protocol IEEE 802.1w for Rapid Spanning Tree Protocol IEEE 802.1Q for VLAN IEEE 802.1p for CoS IEEE 802.1AB for LLDP IEEE 802.1X for 802.1X Authentication ITU-T G.8032 for ERPS	
Management	Console/Telnet/WEB management method, SNMP v1/v2c Centralized Management of Equipment, Port Mirroring, QoS, LLDP, File Management, Port Statistics	
Security	User privilege classification, Relay Alarm (Port Alarm and Power Alarm), IEEE802.1X, Threshold Alarm, Loop Protection	
Switch Function	802.1Q VLAN, Static Port Aggregation, Bandwidth Management, Flow Control	
Unicast / Multicast	IGMP Snooping	
Redundancy Technology	SW-Ring, ERPS, STP/RSTP	
Interface	Copper port: 10/100Base-T(X), RJ45, Automatic Flow Control, Full/Half Duplex Mode, MDI/ MDI-X Autotunning Fiber port: 100Base-FX, optional SC/ST/FC Console port: CLI command line management port (RS-232), RJ45 Alarm port: 2-pin 7.62mm pitch terminal blocks, support 1 relay alarm output, current load capability is 1A@24VDC or 0.5A@120VAC	
Indicator	Running Indicator, Port Indicator, Power Supply Indicator, Alarm Indicator	
Switch Property	Transmission mode: store and forward MAC address: 16K Buffer: 4Mbit Backplane bandwidth: 5.6G Switch time delay: <10µs	



_	_		
Power	Sui	ac	l۷

DC power: 12/24/48VDC (12~60VDC), redundant dual power input,

built-in overcurrent protection, support non-polarity

AC power: 220 VAC/DC (85 ~ 264 VAC/DC), with built-in overcurrent

protection

Power	Consum	ption

Available Models	No-load	Full-load
IES618-2P48	2.1W@48VDC	2.8W@48VDC
IES618-P220	2.6W@220VAC	3.3W@220VAC
IES618-2F-2P48	4.5W@48VDC	5.2W@48VDC
IES618-2F-P220	4.5W@220VAC	5.1W@220VAC
IES618-4F-2P48	5.7W@48VDC	6.1W@48VDC
IES618-4F-P220	5.7W@220VAC	6.2W@220VAC

Working Environment

Operating temperature: -40~75°C Storage temperature:-40~85°C

Relative humidity: 0%~95% (no condensation)

Physical Characteristic

Housing: IP40 protection, high-strength corrugated metal

Installation: DIN-Rail or wall mounting

Dimension (W x H x D): 53mm×138mm×110mm

Weight: 670g

IEC 61000-4-2 (ESD), Level 3

Air discharge: ±8kV

Contact discharge: ±6kV

IEC 61000-4-4 (EFT), Level3

Power supply: ±2kV

Ethernet port: ±1kV

Relay: ±2kV

Industrial Standard of AC **Product**

IEC 61000-4-5 (Surge), Level 3

Power supply: common mode±2kV, differential mode±1kV

Ethernet port: common mode±2kV, differential mode±1kV

Relay: common mode ±2kV, differential mode±1kV

Shock: IEC 60068-2-27 Free fall: IEC 60068-2-32 Vibration: IEC 60068-2-6

Industrial Standard of DC

IEC 61000-4-2 (ESD), Level 4

Air discharge: ± 15kV

Contact discharge: ±8kV



	 IEC 61000-4-4 (EFT), Level4 Power supply: ±4kV Ethernet port: ±2kV Relay: ±4kV 	
	 IEC 61000-4-5 (Surge), Level 4 Power supply: common mode±4kV, differential mode±2kV Ethernet port: common mode±4kV, differential mode±2kV Relay: common mode ±4kV, differential mode±2kV Shock: IEC 60068-2-27 Free fall: IEC 60068-2-32 Vibration: IEC 60068-2-6 	
Authentication	CE, FCC, RoHS, UL62368	
Warranty	5 years	

Ordering Information

Available Models	100M Fiber Port	100M Copper Port	Power Supply
IES618-2P48	_	8	12/24/48VDC (12~60VDC) dual power supply
IES618-P220	_	8	220VAC/DC (85~264VAC/DC)
IES618-2F-2P48	2	6	12/24/48VDC (12~60VDC) dual power supply
IES618-2F-P220	2	6	220VAC/DC (85~264VAC/DC)
IES618-4F-2P48	4	4	12/24/48VDC (12~60VDC) dual power supply
IES618-4F-P220	4	4	220VAC/DC (85~264VAC/DC)



Address: 3/B, Zone 1, Baiwangxin High Technology Industrial Park, Song Bai Road,

Nanshan District, Shenzhen, 518108, China

TEL.: +86-755-26702668 ext 835 FAX: +86-755-26703485

E-mail: ics@3onedata.com Website: www.3onedata.com

◆ Please scan our QR code for more details

*Product pictures and technical data in this datasheet are only for reference. Updates are subject to change without prior notice. The final interpretation right is reserved by 3onedata.